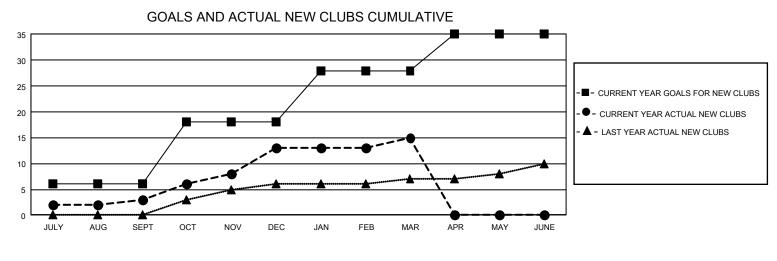


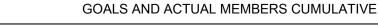
## GAT MONTHLY MEMBERSHIP PROGRESS REPORT

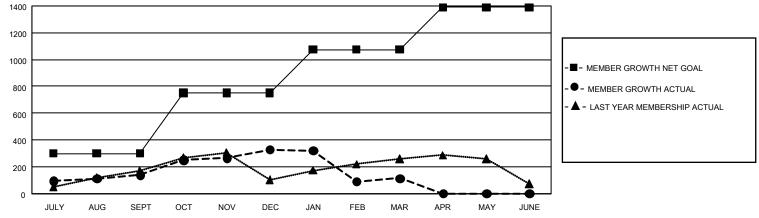
GMT Constitutional Area 8, Group E

REPORT DOES NOT INCLUDE CLUBS IN UNDISTRICTED AREAS.

Clubs				Members					
	RESULTS FOR	R 2020-2021		RESULTS FOR 2020-2021					
QUARTER	NEW CLUB GOAL	NEW CLUBS	DROPPED CLUBS	QUARTER MEMB	ER GROWTH NET GOAL	MEMBER GROWTH ACTUAL	DROPPED MEMBERS ACTUAL (including transfers)		
JULY/AUG/SEPT	18	3	0	JULY/AUG/SEPT	300	344	188		
OCT/NOV/DEC	36	10	0	OCT/NOV/DEC	450	654	445		
JAN/FEB/MAR	30	2	20	JAN/FEB/MAR	325	239	398		
APR/MAY/JUNE	21	0	0	APR/MAY/JUNE	315	0	0		







DROPPED CLUBS: 20		156 CLUBS OF 261 ADDED 1 OR MORE	GENDER DISTRIBUTION		
		NEW MEMBERS	MALE	3,837 (59.93%)	
DROPPED MEMBERS			FEMALE	2,566 (40.07%)	
DROFFED WIEWBERS					
DECEASED	48	CLICK HERE FOR CUMULATIVE	TOTAL FAMILY UNIT MEMBERS		1,613
CLUB CANCELLED	299	MEMBERSHIP DATA	FAMILY MEMBERS PAYING HALF DUES		
OTHER	684				
TOTAL	1,031				